









Model No:	
Quantity: _	

# **FEATURES:**

Trolleys are completely manufactured from stainless steel and equipped with caster wheels, 2 with breaks, tubes are 30x30mm welded corners.

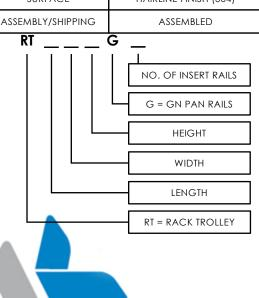
High-version trolleys contain cross beams for extra stability. Pans angles are with initial bends at both ends as stoppers. Angles can hold pans with different depths (Detailed in schedule below). Double-rack version is designed to easily store pans side by side.

# **CONSTRUCTION:**

Fully welded structure and polished for a monolithic appearance.

# **MATERIALS**:

PARTS	S-LINE (STANDARD)		
TOP PLATE	S/S 304 1.5mm THICKNESS 16 Gauge		
BODY CONSTRUCTION	S/S 30X30MM SQ. TUBES 1.5MM THICKNESS		
ANGLES	S/S 304 1.5mm THICKNESS 16 Gauge		
FOOTING	5" CASTER WHEELS (HEAVY DUTY)		
EQUIPMENT BUILT			
SURFACE	HAIRLINE FINISH (304)		
assembly/shipping	ASSEMBLED		
RT	G 		



www.raqtan.com

# **DIMENSIONS:**

NO. OF INSERT RAILS	LENGTH	WIDTH	HEIGHT	CODE
9	408	533	900	RT405390G9
18	405	530	1700	RT405317G18
36	780	530	1700	RT785317G36

# **POSSIBLE PANS SIZES:**

PAN SIZE	INSERT ORIENTATION	
GN 1/1	LENGTHWAYS	
GN 1/2	WIDTHWAYS	
GN 2/8	WIDTHWAYS	
GN 2/3	LENGTHWAYS	
GN 1/3	WIDTHWAYS	

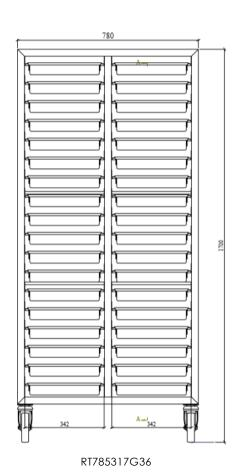
# ACCESSORIES AND OPTIONS (♦):

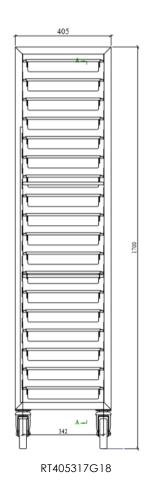



**SWIVEL CASTERS** 

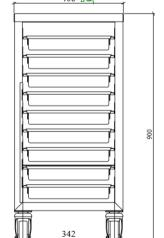


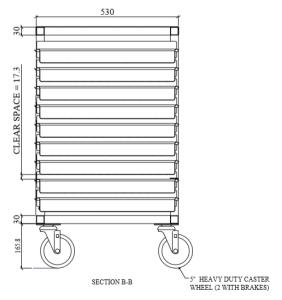
# **DIMENSION AND SPECIFICATIONS**











RT405390G9

