

SOUDA-CRG

# COMBI REFRIGERATED DISPLAY WITH GRAB AND GO MERCHANDISER

#### SOUDA-CRG-1200-BLK







# SOUDA-CRG-1200-SS

e-mail: info@brodan.co



# **BENEFITS AND USES**

An excellent addition to any grocery store, deli, or self-serve area, Souda air curtain combination refrigerated display keeps contents at safe holding temperatures while letting you increase impulse sales of your most popular foods!

It is multi-functional as well, with both a refrigerated merchandiser as well as a refrigerated top display case!

Provide superior visibility and access to products by integrating great Cube design with durable structures. Our modern style product designs are user-friendly while maintaining the highest product visibility and aesthetics.

## STANDARD FFATURES

#### DESIGN

- Cabinet design is well-engineered to meet functionality and to fulfill operational aspects and user expectations.
- Efficient refrigeration system to provide user with colder products temperature with lower operational cost.

## **REFRIGERATION SYSTEM**

- Corrosion-proof hot gas condensate evaporation.
- · More organized and less exposed wires.
- · Bolted back cover for easy maintenance access.
- Large evaporator fan blades to give lower velocity and high-volume airflow.

#### **CABINET CONSTRUCTION**

- Front, side, and top double glass for great product visibility.
- Glass with panorama borders for better design integration.
- Entire cabinet structure is foamed-in-place using a high density polyurethane insulation.
- $\bullet$  Heavy duty and welded structure prior to coating for corrosion protection.

## SHELVING (Display)

- Extra adjustable shelf with plenty of space.
- Shelf support brackets made of the same material as cabinet interior; shelves are adjustable in 30mm (13/16") increments.
- Shelf front stopper trim.

## **COLORS AND MATERIALS**

- · Available in three colors, black, white, and stainless steel edition.
- Made of Galvanized steel with powder coating for White or Black versions, or can be made of durable stainless steel grade 304
- This unit has a no-peel, corrosion-resistant coating that resists fingerprints for an attractive, sanitary front-of-the-house display.

#### **ELECTRICAL**

Unit is pre-wired and ready to connect to a 240/50 - 60/1 phase,
 13 amp dedicated outlet.

#### LIGHTING

- Integrated magnetic LED lights 2 hidden lights in the Display chamber.
- Integrated magnetic LED lights 2 hidden light in the Grab and Go chamber.

#### **MODEL FEATURES**

- Combination model including both Display on top and Grab and Go open merchandiser on the bottom.
- Effortless usage for both customers and staff.
- Self-Closing sliding doors on the back, doors are removable for deep cleaning purposes
- Interior and refrigeration system are isolated with insulated base.
- Stable temperature levels to realize products' needs.

## SPECIAL FEATURES

- · Long lasting and energy-efficient LED lights.
- Optimized honeycomb is used in display unit to get better air circulation through the cabinet.
- A safety reinforced tempered glass for front, top shield, and side walls for display case optimize the merchandiser's display effects.
- Laminated electrically heated glass will provide more like: Invisible anti-condensation system with Low energy consumption with no need for maintenance.
- IoT-Technology allows Souda to communicate with a cloud-based platform through the Spherey mobile app which shows detailed system information and the general health of the unit all in real-time.
- Smart Edition can detect and help solving potential problems early, activates the self-diagnose and self-repair, and offers an automated service scheduling.

WARRANTY

Two years warranty on all parts

page 1/2 SOUDA-CRG



Cabinet Model	External Cabinet Dimensions (mm)			Internal Cabinet Dimensions (mm)			Display Shelf and base width	Display Shelf depth (mm)	Display Base depth (mm)	Weight (kg)
	L	D	H**	L <sub>i</sub>	$D_{i}$	$H_{i}$	(mm)			
1200	1200	980	1315	1150	DISPLAY 590	380	1150	300	480	~280
1200				1130	gng 480	240				

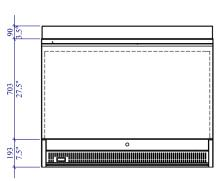
<sup>\*</sup>Height of table to be reduced. Changes in Dim.

Cabinet Model	Horse Power (HP)	Amps	Refrigerant Charge (g)	Refrigerant Type	Temperature Range (°C)	Voltage/Hertz/Phase	Plug type
1200	1	7	~600	R404A	+3 to +6	230V/50 -60Hz/1Ph	Type G

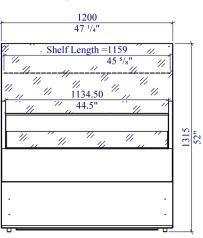
<sup>\*</sup>BRODAN reserves the right to make changes at any moment and without prior notice.
\*\*Height can be adjusted -10 / +40mm

Door Opening =458

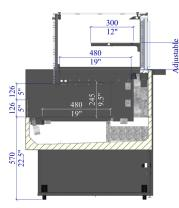
# PLAN VIEW



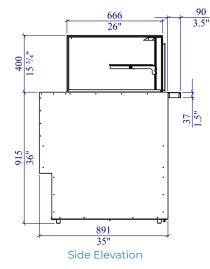
Top Elevation



Front Elevation



**Cross Section** 



# ORDERING

Souda COMBI is offered in standard colors (Black, White, Stainless Steel) and untraditional customized colors. If you want to get different colors please contact our sales representative.

CABINET MODEL	COLOR VERSION
SOUDA-CRG-1200-BLK	Black
SOUDA-CRG-1200-SS	Stainless Steel
SOUDA-CRG-1200-WHT	White
SOUDA-CRG-1200-YLW	Zinc Yellow

**Back Elevation** 

CABINET MODEL	COLOR VERSION
SOUDA-CRG-1200-BEG	Beige
SOUDA-CRG-1200-ORG	Pastel orange
SOUDA-CRG-1200-MGT	Tele magenta
SOUDA-CRG-1200-BLU	Light blue

CABINET MODEL	COLOR VERSION
SOUDA-CRG-1200-BRN	Copper brown
SOUDA-CRG-1200-RED	Purple red
SOUDA-CRG-1200-GRY	Anthracite gray
SOUDA-CRG-1200-GRN	Grass green

529